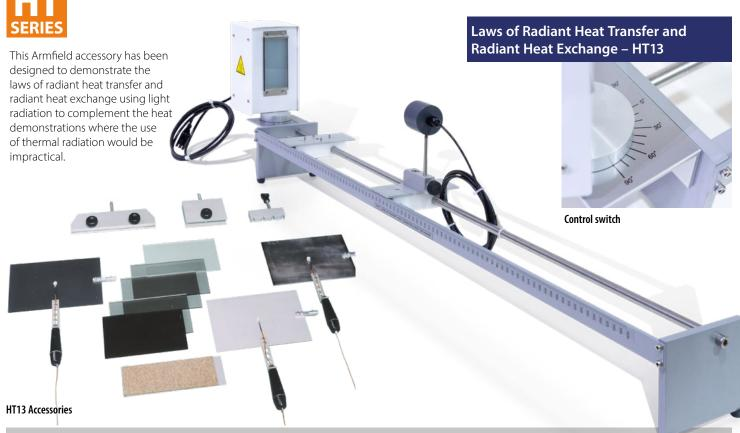
# <u>armfield</u>

# Heat Transfer and Thermodynamics - HT series



### Hardware Description-HT13

The equipment supplied comprises an arrangement of energy sources, measuring instruments, aperture plates, filter plates and target plates, which are mounted on a linear track, in different combinations, to suit the particular laboratory teaching exercise chosen.

- The track consists of a rigid aluminium frame with twin horizontal rails which incorporates sliding carriages to enable the positions of the instrumentation, filters and plates to be varied.
- The position of the carriages relative to the energy source can be measured using a graduated scale attached to the side of the track.
- The heat source consists of a flat copper plate 100mm diameter, which is heated from the rear by an insulated electric heating element operating at low voltage for increased operator safety.
  The front of the plate is coated with a heat-resistant matte black paint which provides a consistent emissivity close to unity.
- The front of the plate is coated with a heat-resistant matte black paint which provides a consistent emissivity close to unity. The surface temperature of the plate is measured by a thermocouple, which is attached to the front of the plate.
- Radiation from the heated plate is measured using a heat radiation detector (radiometer), which can be positioned along the graduated track on a carriage.
- Metal plates with different surface finishes are supplied to demonstrate the effect of emissivity on radiation emitted and received. Two black plates, one grey plate and one polished plate are supplied together with a track-mounted carrier which positions the plates in front of the heat source. Each plate incorporates a thermocouple to indicate the surface temperature of the plate.
- Two cork-coated metal plates are supplied that enable a vertical slot aperture of adjustable width to be created between the source and detector to demonstrate area factors.
- Plastic filter plates of varying optical density (absorptivity) are supplied to demonstrate the laws of absorption.
- ► The light source consists of a lamp in a housing with a glass diffuser and operates at low voltage for increased operator safety. The source may be rotated through 180° and the angle measured using an integral scale. The power supplied to the lamp can be varied and measured on the HT10XC.
- The radiation from the light source is measured using a light meter which can be positioned along the graduated track on a carriage. Filter plates of varying opacity and thickness are supplied to demonstrate the laws of absorption.

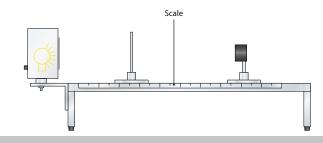
#### **Experimental Capabilities**

- Inverse-square law using the heat source and radiometer or light source and light meter
- Stefan-Boltzmann law using the heat source and radiometer
- Determination of the View Factor
- Emissivity using the heat source, metal plates and radiometer
- The Inverse Square Law for Light

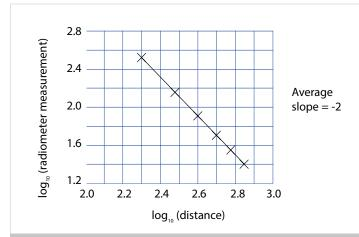
- ► Kirchoff's circuit laws using the heat source, metal plates and radiometer
- Area factors using the heat source, aperture and radiometer
- Lambert's Cosine Law using the light source (rotated) and light meter
- Lambert's law of absorption using the light source filter plates and light meter

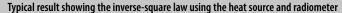


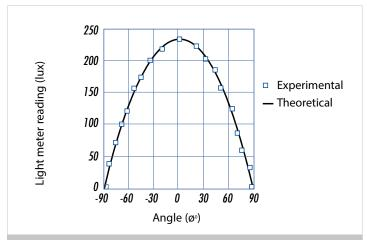
HT13 Mimic Diagram



Schematic diagram showing HT13 set up for exercises using light







Typical result showing Lambert's cosine law using the light source and light meter

## **Requirements**



HT 10XC

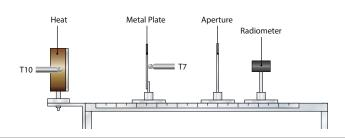
**Cold water supply:** 1.5 l/min @ 1 bar All electrical requirements are obtained from the service unit.

#### **Essential accessories**

HT10XC Computer-Controlled Heat Transfer Service Unit

## **Ordering specification**

- A small-scale accessory designed to introduce students to the basic laws of radiant heat transfer and radiant heat exchange
- A heat source with radiometer and a light source with light meter are used where appropriate to demonstrate the principles
- The heat source consists of a flat circular plate 100mm in diameter, which incorporates a 216W electric heating element (operating at 24V DC maximum)
- The light source consists of a 60W light bulb (operating at 24V DC maximum) mounted inside a housing with a glass diffuser
- The heat and light sources, instruments, filters and plates are mounted on an aluminium track with graduated scale, which is designed to stand on the benchtop and connect to the Heat Transfer Service Unit without the need for tools
- A comprehensive instruction manual describing how to carry out the laboratory teaching exercises in radiant heat transfer/ exchange and their analysis as well as assembly, installation and commissioning is included



Schematic diagram showing HT13 set up for exercises using heat

Overall dimensions			
Model	HT13		
Length	1.23m		
Width	0.30m		
Height	0.44m		
Packed and crated shipping specifications			
Volume	0.3m <sup>3</sup>		
Gross weight	12kg		

#### **Ordering codes**

HT13

Issue: 4 Applications					
URL: http://www.armfield.co.uk/ht10xc	Me	ChE	CE	IP	
We reserve the right to amend these specifications without prior notice. E&OE © 2	2020 Arm	field Ltd.	All Rights	Reserved	

# armfield.co.uk